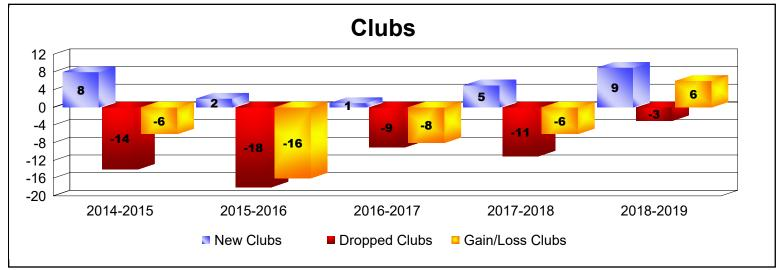
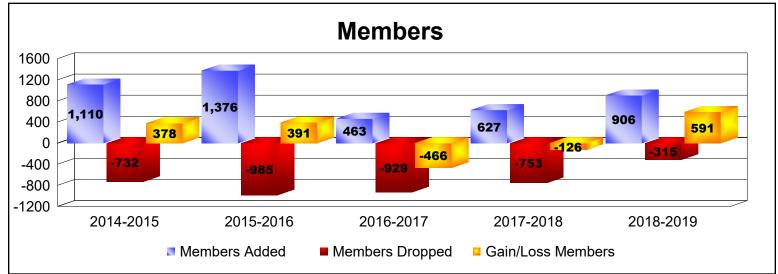
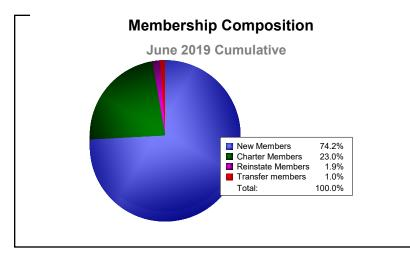
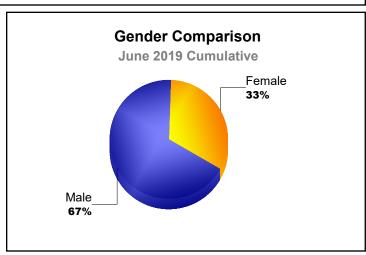
District 324A8 As of June 2019 Cumulative

| Year | New Clubs | Dropped Clubs | Gain/ Loss Clubs | New Members | Charter Members | Reinstate Members | Transfer Members | Total Member Added | Total Members Dropped | Gain/ Loss Members |
|-----------|--------------|------------------|------------------------|----------------|--------------------|----------------------|---------------------|--------------------------|-----------------------------|--------------------------|
| 2014-2015 | 8 | -14 | -6 | 619 | 442 | 25 | 24 | 1110 | -732 | 378 |
| 2015-2016 | 2 | -18 | -16 | 656 | 389 | 276 | 55 | 1376 | -985 | 391 |
| 2016-2017 | 1 | -9 | -8 | 275 | 74 | 74 | 40 | 463 | -929 | -466 |
| 2017-2018 | 5 | -11 | -6 | 381 | 147 | 90 | 9 | 627 | -753 | -126 |
| 2018-2019 | 9 | -3 | 6 | 672 | 208 | 17 | 9 | 906 | -315 | 591 |
| Average | 5 | -11 | -6 | 521 | 252 | 96 | 27 | 896 | -743 | 154 |









MBR0065 Page 1 of 1 10/23/2019 1:29:20PM